vaniano isianu

WHIDBEY ISLAND MARKET UPDATE

Glen Cove

Marrowstone Island

Mats Mats

Fort Casey-

Port Hadlock-Irondale

Chimacum

very Bay

101

THE LAST 12 MONTHS **JUNE 2022**



Langley

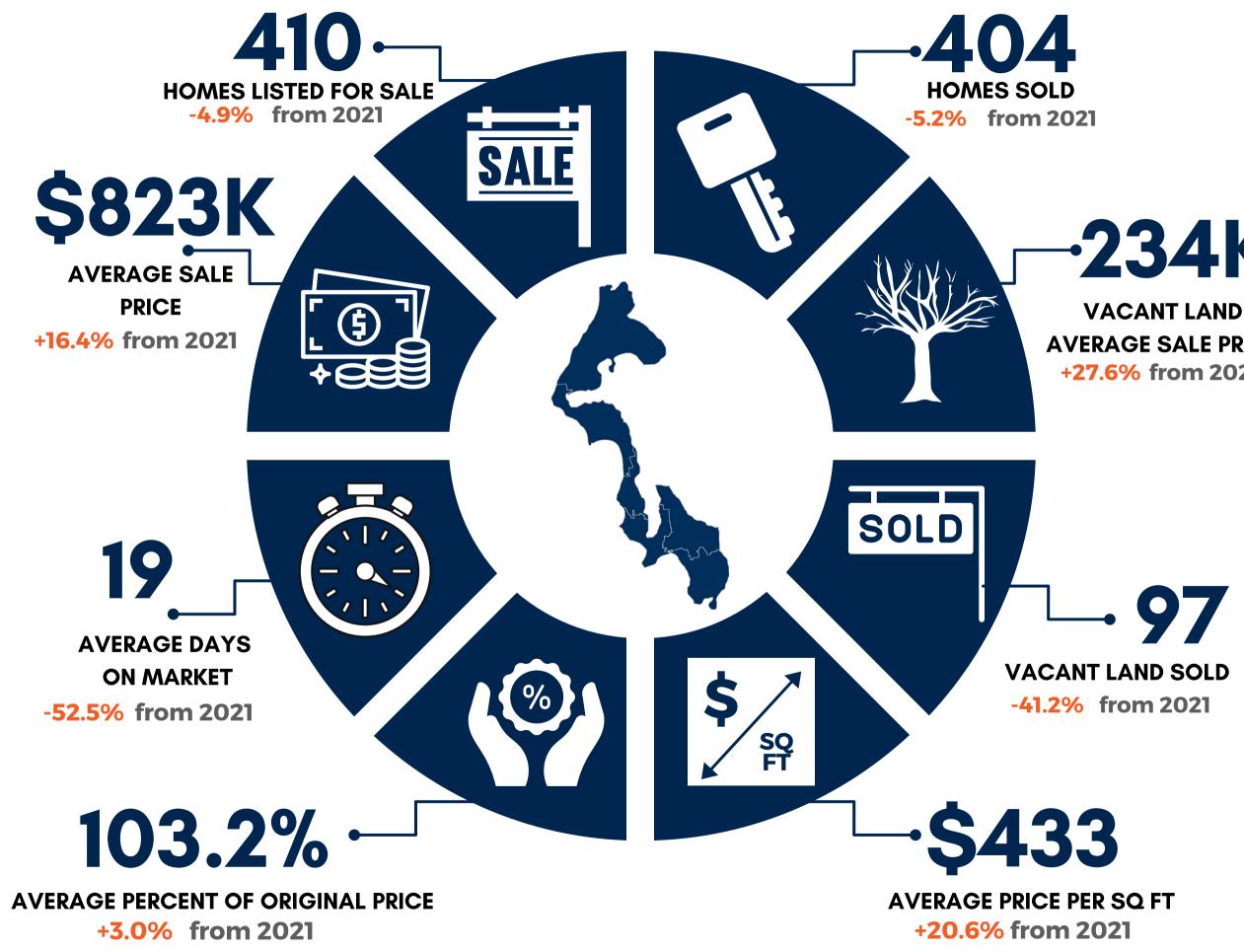
linton

Mukilteo

Lake Goodwin

Tulalip

THE LAST 12 MONTHS JUNE 2022 SOUTH WHIDBEY




Stats are based on NWMLS area 811 and include residential & condo only with the exception of the stats on vacant land. May not represent all market activity.





AVERAGE SALE PRICE +27.6% from 2021

THE LAST 12 MONTHS JUNE 2022 CENTRAL WHIDBEY

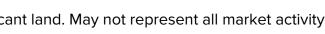


Stats are based on NWMLS area 812 and include residential & condo only with the exception of the stats on vacant land. May not represent all market activity.





AVERAGE SALE PRICE -8.5% from 2021



THE LAST 12 MONTHS JUNE 2022 NORTH WHIDBEY







VACANT LAND AVERAGE SALE PRICE +62.0% from 2021



Whidbey Island

Contact us if we can help you in ANY way

#WeAreWhidbey



Windermere Real Estate/South Whidbey